

### Today's Topics

- 2023 Program Accomplishments
- Program & Budget Status
- Safety Update
- DBE Goal Attainment







#### **EMIDOT** Highway Program Accomplishments FY 2023

**Total Highway Program Investment** 

\$2.8 B

**Economic Impact** 

34,176

Jobs were supported by the Highway Program. **Highway Program Delivery:** 

**Road Capital Preventive** 

Maintenance (CPM)

2,101

of improved roads (lane miles), along with: **Bridges** 

repaired or replaced.

Road Rehabilitation and Reconstruction (R&R)

\$1,413 M

Preconstruction and construction investment (Includes Non-Freeway Resurfacing Program and Freeway Resurfacing Program) 1,187 Miles

of improved roads (lane miles).

\$644 M

Rebuilding Michigan Investment

\$107 M

Preconstruction and Construction Activities 914

Miles

of improved roads (lane miles).

**Routine Maintenance** 

Includes winter, surface, structure/bridge, sign, signal, shoulder, and roadside maintenance.



Preconstruction and Construction Activities

**Bridges** 

Good or Fair Poor

Bridge replacement and rehabilitation.

Preventive maintenance, scheduled maintenance, and modernization.

**Trunkline Modernization** 

Preconstruction and Construction Activities

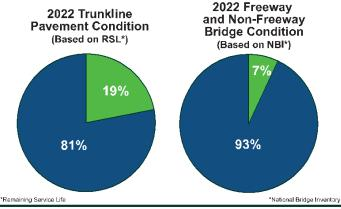
**System Operations** 

Includes intelligent transportation systems, traffic signals, commercial vehicle enforcement, traffic operation centers, Michivan, and Freeway Courtesy Patrol

**Traffic and Safety** 

Includes signs, pavement markings, safety programs, traffic signals, and delineators.





**Other Programs** 

Includes miscellaneous programs (see back page for full list).

## Program & Budget Status





# Five-Year Transportation Program

#### **Webpage Link**

<a href="https://www.michigan.gov/mdot/programs/">https://www.michigan.gov/mdot/programs/</a> planning/five-year-transportation-program

#### MICHIGAN DEPARTMENT OF TRANSPORTATION











#### 2024-2028 FIVE-YEAR TRANSPORTATION PROGRAM

Final draft presented to the State Transportation Commission on Nov. 9, 2023







### Five-Year Transportation Program (5YTP) 2024-2028

FY 2024-2028 MDOT Multimodal Transportation Program \$15.86 Billion (in millions)

Highway Program, \$11,150

Public Transportation Program, \$3,726

Aeronautics Program, \$989.05



### Five-Year Transportation Program (5YTP) 2024-2028

FY 2024-2028 MDOT Highway Program (in millions) \$11.15 Billion Total

Program	FY 2024	Five-Year Total	Annual Avg.
Repair and Rebuild Roads*	\$1,577	\$5,192	\$1,038
Repair and Rebuild Bridges**	\$558	\$1,963	\$393
Routine Maintenance	\$476	\$2,499	\$500
Safety and System Operations	\$239	\$949	\$190
Additional State and Federally Funded Programs	\$111	\$547	\$109
Total Five-Year Trunkline Program	\$2,961	\$11,150	\$2,230

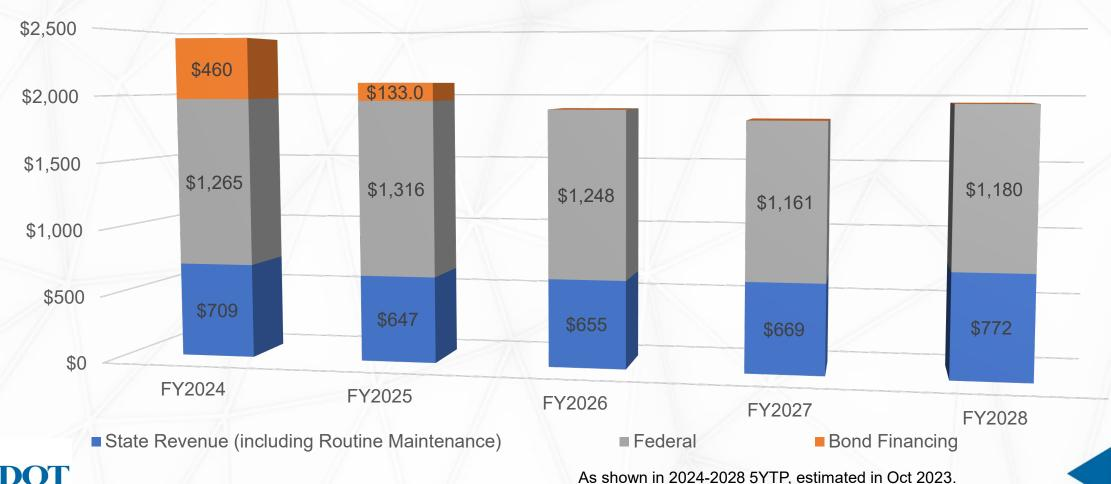
<sup>\*\*</sup>Includes \$40 million in FY24 and \$600 million total from FY24 to 2028 for ongoing Blue Water Bridge (BWB) Plaza work accounted for in previous years.



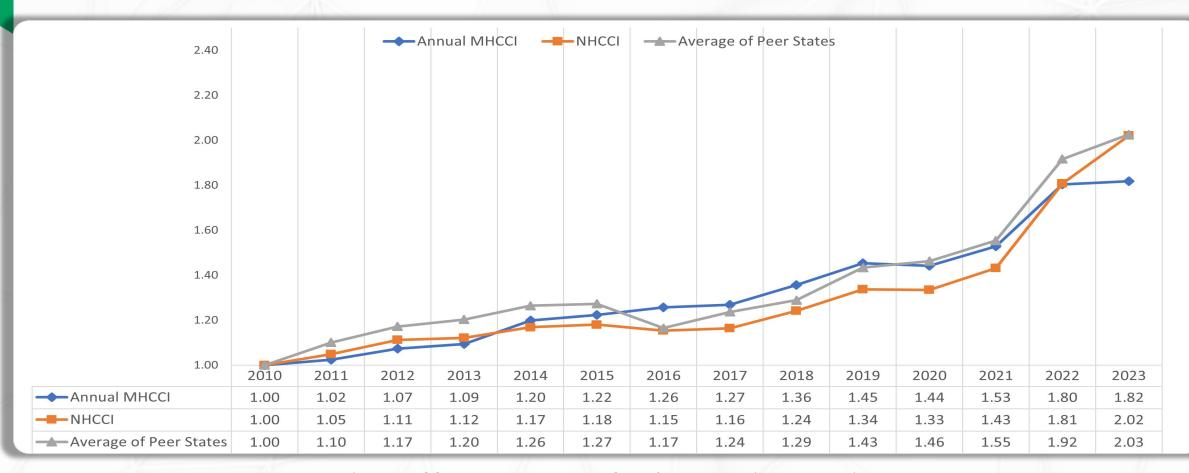
<sup>\*</sup>Including Trunkline Modernization

### Five-Year Transportation Program (5YTP) 2024-2028

Estimated Highway Program Revenue for 2024-2028 After Pre-Capital Uses \$10.2 billion



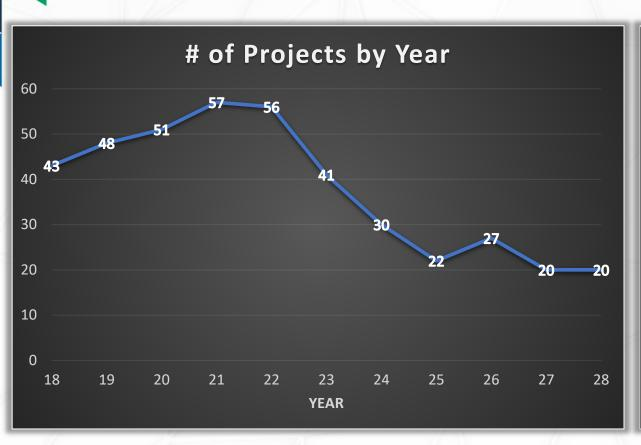
### Michigan Highway Construction Cost Index (MHCCI) Comparison with Peer States & National Highway Index 2010-2023







#### Rehab & Reconstruct







#### **2024** Construction Projects

#### **Trunkline Only**

\*This information represents the total number of projects and dollars scheduled to be let in each month.

Therefore, the sum of values will not directly correlate to program year budgets, and this information is always subject to change.

Reporting Date 18-Dec-2023 for 07-01-23 to 06-30-24				
Letting Month	Projects*	Construction Costs (\$ Millions)*		
July, 2023	22	\$113.10		
August, 2023	24	\$235.78		
September, 2023	26	\$73.00		
October, 2023	30	\$154.16		
November, 2023	26	\$370.68		
December, 2023	58	\$380.89		
January, 2024	20	\$150.97		
February, 2024	17	\$74.22		
March, 2024	22	\$161.72		
April, 2024	10	\$24.23		
May, 2024	11	\$9.62		
June, 2024	4	\$8.50		
Total	270	\$1,756.87		



#### **2025** Construction Projects

#### **Trunkline Only**

\*This information represents the total number of projects and dollars scheduled to be let in each month.

Therefore, the sum of values will not directly correlate to program year budgets, and this information is always subject to change.

Letting Month	Projects*	Construction Costs (\$ Millions)*
July, 2024	10	\$52.92
August, 2024	41	\$211.72
September, 2024	29	\$135.75
October, 2024	38	\$401.45
November, 2024	43	\$855.96
December, 2024	65	\$411.73
January, 2025	21	\$25.12
February, 2025	18	\$352.10
March, 2025	14	\$66.99
April, 2025	9	\$10.04
May, 2025	2	\$1.41
June, 2025	2	\$0.25
Total	292	\$2,525.45



### Rebuilding Michigan Program Status

Authorized - \$3.5 Billion

Issued @ Par - \$2.8 Billion

Cash Proceeds from Issuance - \$3.3 Billion

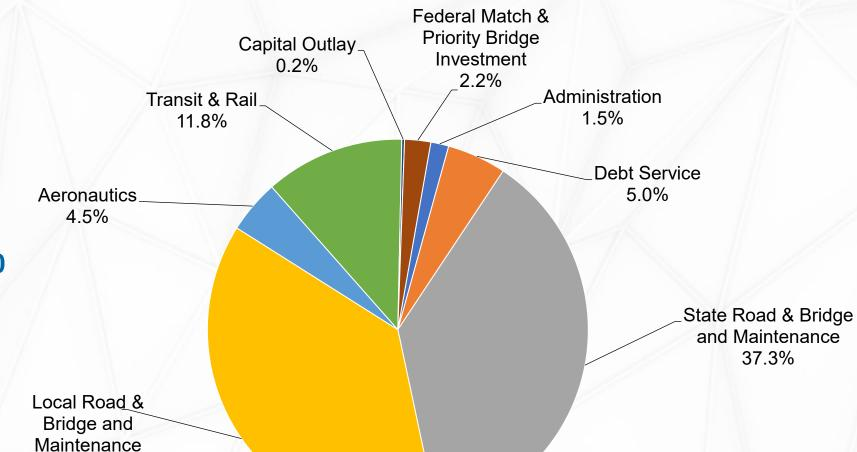
Obligated for Construction - \$3.0 Billion

7 Projects remaining to be awarded in 2024 and 2025





#### FY 2025 Governor's Recommended Budget



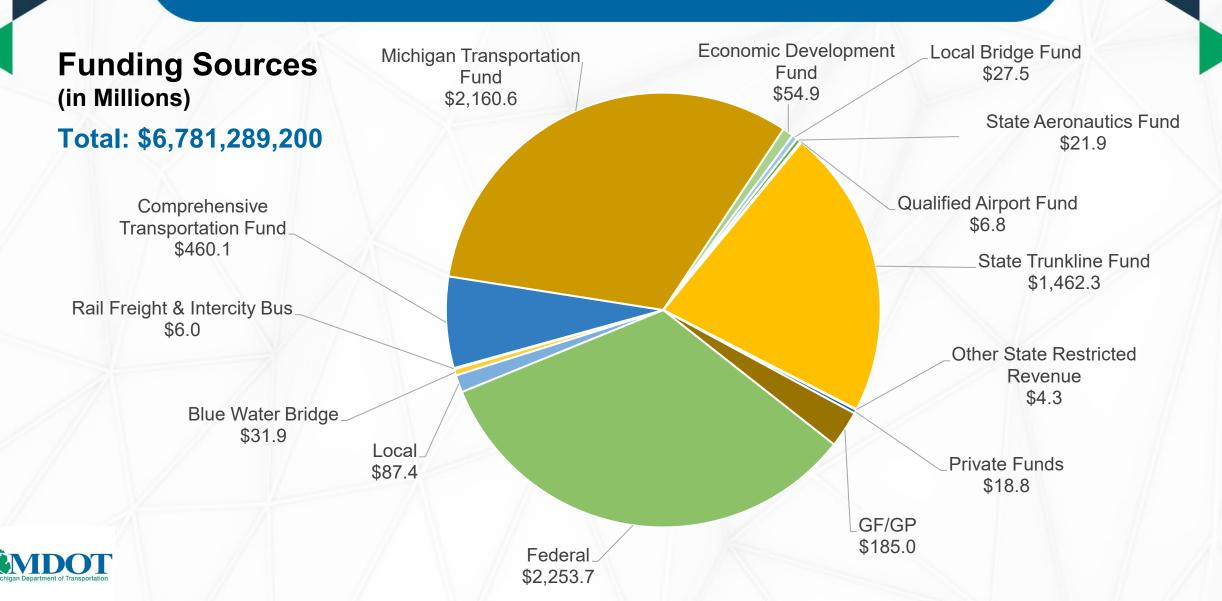
#### **Appropriations**

Total: \$6,781,289,200

37.3%



#### FY 2025 Governor's Recommended Budget



### FY 2025 Governor's Recommended Budget Road and Bridge Program Highlights



#### Road and Bridge Programs increased by \$250.2 million

- State R&B increase by \$123.4 million (Federal & STF increases)
  - Counties increased by \$64.8 million
  - Cities and Villages increased by \$36.2 million
  - Local Bridge Fund decreased by \$483,800
  - Moveable Bridge Program increased by \$150,500 (inflation)
  - Blue Water Bridge decreased by \$1.6 million



### FY 2025 Governor's Recommended Budget Other Budget Highlights


- Recreational Marijuana excise tax \$113.6 million
- One-Time Appropriations \$185.99 million
  - One-Time General Funds \$185.0 million
    - Federal Match & Priority Bridge Investments \$150.0 million
    - MI Contracting Opportunity \$5.0 million
    - Transit Innovation Grants \$30.0 million
  - One-Time BWB Funds \$990,000
    - BWB Equipment & Facilities





### **Future Funding**

- Statewide Tolling Study
- Vehicle Miles Traveled (VMT) Report
- Road Usage Charging (RUC) Pilot







### Work Zone Safety Task Force

#### **New Focus of Task Force**

- Focus on a few key topics
  - New Positive Protection Team
  - Work Zone Enforcement/Presence
  - Implement New Technology
- Continued use of Special Provisions
  - Work Zone Safety Contingency Fund
  - Work Zone Collaboration







### **Governor Signs Freeway Barrier Requirements Into Law**

#### Michigan Public Act 164 of 2023

- If a freeway is partially closed at night, this requires barrier to be used between workers and traffic.
- Not required if less than three days for an emergency repair, utility crossing, maintenance, or other short-duration operation.
- Allows MDOT to exercise engineering judgement for safety of road users and workers





#### Governor Signs Freeway Barrier Requirements Into Law

#### Michigan Public Act 164 of 2023

- Updating Work Zone Safety and Mobility Manual and Work Zone Decision Tree
- Final Language will go to EOC for approval

After EOC approval, additional updates to the following:

- Maintenance of Traffic Typicals
- Special Provision for Maintaining Traffic Boilerplate
- Supplemental Guidance for definitions of sunrise and sunset





### **Automated Work Zone Enforcement**

#### House Bill 4132

- Vehicle Code Revisions
- Defines Automated Speed Enforcement System
- Requires Posted Signage
- Locations (MSP and MDOT Coordination)

#### **Violations**

- > First offense: Written Warning.
- ➤ Second offense: \$150 fine
- ➤ Third or subsequent offense: \$300 fine



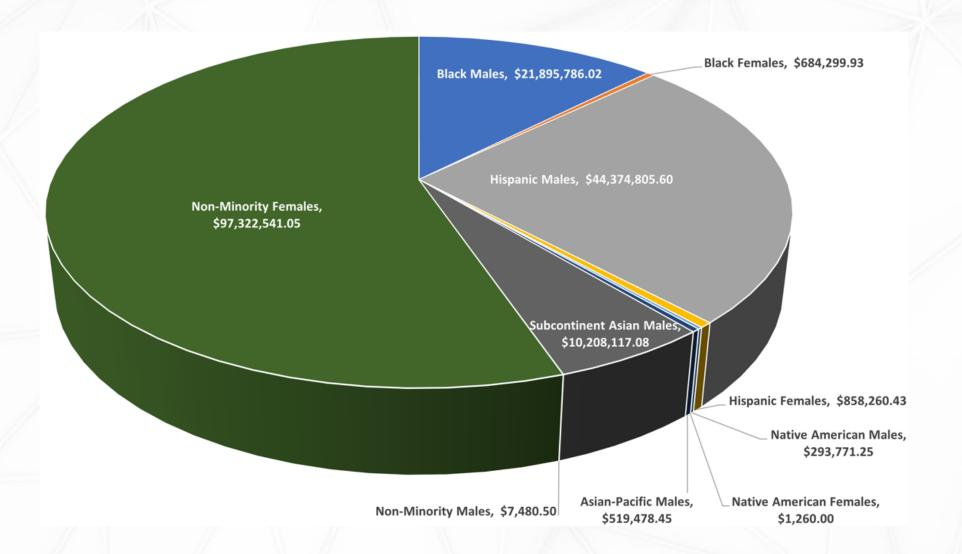


# DBE Goal Attainment





### FY23 Total DBE Dollars by Ethnicity/Gender \$176,165,800.31





#### **DBE Goal Attainment**

MDOT's DBE goal for FY2023-FY2025 is 9.50%. FY23 goal attainment was 7.67%, leaving a participation shortfall of 1.83%

	Race Conscious	Race Neutral
Goal Set	6.90%	2.90%
Goal Attained	5.22%	2.45%
Shortfall	1.38%	0.45%



### DBE Goal Corrective Action Plan Highlights

#### **Factors contributing the shortfall:**

- Major Projects/Design Build Projects with large financial disincentives
- Increase in the number of Good Faith Effort (GFE) received.
- Bond Funds which cannot count towards DBE participation

#### **MDOT Remediation Efforts include:**

- Updated DBE goal setting algorithm now includes ALL DBEs in project work categories
- Increases in Office of Business Development staff to provide a greater presence within the regions
- Revised GFE process requiring information from all bidders within 5 days
- Creation of a DBE/Small Business Lending Program
- Creation of a Small Business Incubator program, which will serve as small businesses development program to grow
  the capacity of Michigan based DBEs and small businesses through training and construction mentor protégé
  opportunities.





#### Good Faith Effort Process Changes

- ➤ ALL bidders must provide their GFE information within 5 days of the bid letting.
- ➤ DBEs must sign "Commitment Confirmation for DBE Subcontractors" forms for ALL prime bidders within 5 days of the bid letting.
- > GFEs are either determined sufficient or insufficient.
- ➤ MDOT can no longer contact the prime vendor other than to clarify possible errors or missing information.
- ➤ The GFE Reconsideration Committee will not consider information or documentation that was not included in the original GFE submittal.
- ➤ Post-Award GFEs must now be submitted within 7 calendar days of the prime vendor being made aware of their inability to meet the DBE participation goal.



